# Product Specs Sheets

#### **Cover Page**

### **Features**


- Complete Vanity Unit Available in 4 Finishes
- Free standing installation with 4 legs in bright chrome
- Two soft close drawers; one soft close door with 105
- degree opening capability
- Includes integrated sink and vanity top in ceramic white
- Sink with faucet hole and overflow
- Fully Assembled
- Structure and front made of engineered wood textured in high gloss lacquered colors
- Handle integrated in front of furniture
- Hidden hanging bracket directly assembled with great
- resistance and depth regulations
- Made in Spain



### SKU# | Option:

- Elegance 60 WG | Glossy White
- Elegance 60 AN | Anthracite
- Elegance 60 SG | Sandy Grey
- Elegance 60 WE | Wenge

#### **Finishes**



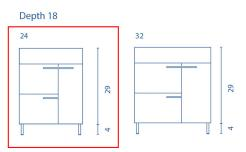
Collection<br/>EleganceModel<br/>Elegance 60Dimensions Metric<br/>1 inch = 2.54 cm<br/>1 inch = 25.4 mmDimensions Metric<br/>1 inch = 25.4 mmDimensions Metric<br/>**BATH**<br/>Collections<br/>1051 Lea Drive - Collegeville, PA 19426<br/>Tel. 215 513 9400 - Fax 610 831 0215<br/>www.wsbathcollections.com - info@wsbathcollectins.com

## **Elegance 60**

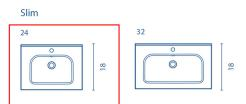
# Product Specs Sheets

# ELEGANCE

UNIT




#### WASHBASIN

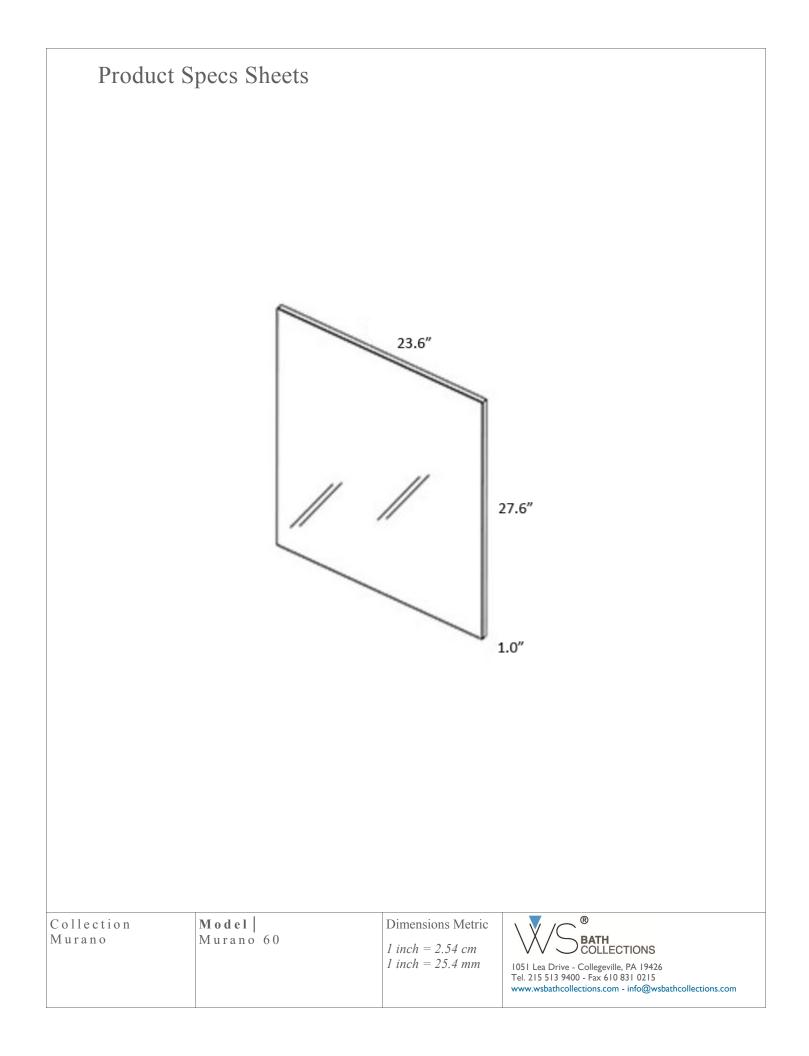


### **TECHNICAL INFORMATION**

STRUCTURE:	High gloss lacquered 5/8 in. board and melamine 5/8 in. board
FRONT :	High gloss lacquered 5/8 in. board and melamine 5/8 in. board
HANDLE:	Sandy grey - Matt white finish / Essence wenge - Matt black finish / White - Metallic bright chrome finish.
HINGE:	105° opening, Ø 1 in. cap, easy assembly and soft closing system.
PIEDS:	ABS, metallic in the finish of the handle.
TUBE DEPTH:	Tube depth 2 <sup>3/4</sup> in.

### SIPHON PLACEMENT





# **Product Specs Sheets**

We recommend the following items that work with your sink.

## **TRAPS**



WSBC 53922 Our best seller

## **DRAINS**



WSBC 53991 Push waste drain (click clack) *with overflow* 

# **MOUNTING HARDWARE**

Wall-mount installation

Vessel/ countertop installation



Bolts



Collection Elegance **Model** | Elegance 60 Dimensions Metric 1 inch = 2.54 cm

1 inch = 25.4 mm



1051 Lea Drive - Collegeville, PA 19426 Tel. 215 513 9400 - Fax 610 831 0215 www.wsbathcollections.com - info@wsbathcollections.com