### Palma C100

#### **Features**

- Complete Vanity Unit
- Wall-hung design offers a clean, streamlined look
- Two soft close drawers with organizer in upper drawer
- One soft close door
- Includes integrated sink and vanity top in gloss white ceramic; sink has a faucet hole and an overflow
- Fully assembled with structure and front made of engineered wood in wood finishes
- Handle integrated in front of furniture
- Hidden hanging bracket directly assembled with great resistance and depth regulations
- Made in Spain



### **Related Items:**

- WSBC 53991 | Push Waste Drain
- WSBC 53922 | Decorative Trap

## **Finishes:**



Matte White



Natural Oak



Moka Matte

# SKU# | Options:

- Palma C100.100 WM | Matte White
- Palma C100.100 NO | Natural Oak
- Palma C100.100 MKM | Moka Matte

#### **Codes & Standards:**

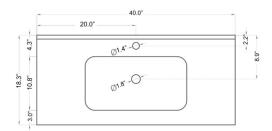
- •CARB2 Compliant and Certified
- •TSCA Compliant and Certified

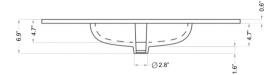
st WS Bath Collections reserves the right to revise dimensions or information on this sheet without notice

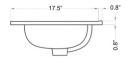
Collection	Model	Dimensions Metric	\
Palma	Palma C100	1 inch = 2.54 cm 1 inch = 25.4 mm	BATH COLLECTIONS  1051 Lea Drive - Collegeville, PA 19426 Tel. 215 513 9400 - Fax 610 831 0215 www.wsbathcollections.com - info@wsbathcollectins.com

# Palma C100

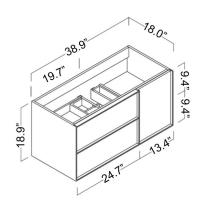
# Sink



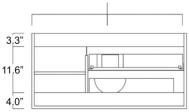




# Base Unit



Drain centered on all measures.



#### Technical information





Hettich sliding system.



Adjustable front.



Soft close.



Soft close.



Glossy lacquered finish.

- Height and depth adjustable suspensión.
- 2 adjustable drawers and door with silentslow closing and integrated handles.
- 16 mm MDF front / 16 mm MDF side panels.

C				e	c	t	i	0	n	
Pa	ln	na	a							

Model Palma C100 Dimensions Metric

1 inch = 2.54 cm

1 inch = 25.4 mm



1051 Lea Drive - Collegeville, PA 19426 Tel. 215 513 9400 - Fax 610 831 0215 www.wsbath collections.com-info@wsbath collectins.com We recommend the following items that work with your sink.

Palma C100

# **TRAPS**



WSBC 53922 Our best seller



Polished Chrome WSBC 53922.29 Matte Black WSBC 53922.22



WSBC 5392



Polished Chrome WSBC 5392.29



WSBC 53925





WSBC 53921 Space saving



#### **DRAINS**



WSBC 53991 Push waste drain (click clack) with overflow



Polished Chrome WSBC 53991.29 Matte White WSBC 53991.26



Glossy White WSBC 53991.09 Matte Black WSBC 53991.22



Glossy Black WSBC 53991.18

## **MOUNTING HARDWARE**

**Wall-Mount Installation** 

**Vessel/Countertop Installation** 





Silicone (optional)

Collection | Palma

**Bolts** 

Model Palma C100 **Dimensions Metric** 

1 inch = 2.54 cm1 inch = 25.4 mm



1051 Lea Drive - Collegeville, PA 19426 Tel. 215 513 9400 - Fax 610 831 0215 www.wsbath collections.com-info@wsbath collectins.com